Lateral Plungers • smooth, without seal - INCH 2B150.0030



Product Description

To be used for positioning and applying pressure, e.g. during painting and sandblasting.

Material

Body

Aluminium Al

Spring

Stainless steel

Pin

• Steel, case-hardened, zinc-plated by galvanization

Assembly

Installation by pressing in. Formula for calculating the center distance for the mounting hole: $I_0 = z/2 + w + x$, I_0 = center distance, y = workpiece height, w = workpiece length, x = coordinate dimension, s = stroke, z = stop diameter Calculation dimension x: y greater than or equal to $I_2 - d_2/2$, then $x = d_2/2 - s$ or y smaller than $I_2 - d_2/2$, then x = $d_2/2 - s - [(I_2 - d_2/2 - y) * 0,123]$

Characteristic

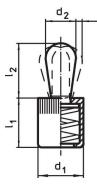
Version light spring load = spring from stainless steel

More information

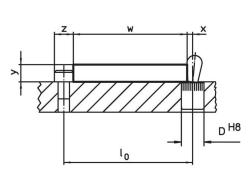
Further products

 Eccentric Mounting Bushings, for lateral plungers, smooth - INCH

Drawing



S



Order information

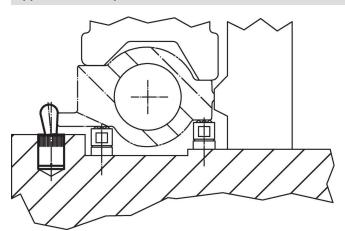
Dir	nensions	Spring load	Dimensions Stroke Location		Ť.	Art. No.			
d1	d ₂	F max. ¹⁾ ~	Ι ₁ -0.08	l ₂	S	hole D H8	max.	-	
[in]		[lb]	[ii	n]	[in]	[in]	[°F]	[oz]	
Pin: Steel/Lig	ht spring load								
1/2	0.315	11.2	0.525	0.535	0.09	1/2	482	0.261	2B150.0030

1) statistical average value

Accessories

		·							
	Dimensions	■	Art. No.						
	d ₁								
	[in]	[oz]							
assembly tool									
	1/2	2.321	22150.0832						

Application example



Compliance

RoHS compliant

Contains lead - compliant according to exceptions 6a / 6b / 6c.

Contains SVHC substances >0,1% w/w Contains lead - SVHC list [REACH] as of 23.01.2024.

Contains Proposition 65 substances

Lead can cause cancer and reproductive harm from exposure https://www.P65Warnings.ca.gov/

Free from Conflict Minerals

This product does not contain any substances designated as "conflict minerals" such as tantalum, tin, gold or tungsten from the Democratic Republic of Congo or adjacent countries.