Eccentric Clamps

23271.0004



Product Description

The eccentric clamp allows clamping with pull-down effect on different workpiece forms at low height.

Material

• Case-hardened steel, case-hardened and blue zinc-plated

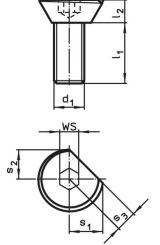
Assembly

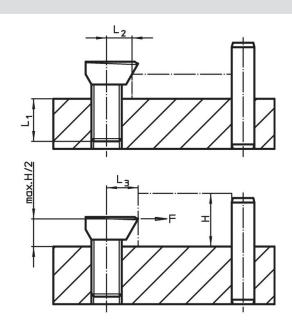
- 1. Manufacture a thread with the corresponding distance L_2 / L_3 to the workpiece.
- Screw in the eccentric clamp at the necessary height and set it relative to the workpiece with its flat side.
- Insert the workpiece and tighten the clamping pin using the internal hexagon.
 The proper tension is achieved after approx.
 1/3 turn.

The threaded hole must be lubricated on a regular basis.

The rotational movement during tightening must always be completed towards the stops in order to prevent the workpiece from turning away from the stops.

Drawing





Order information

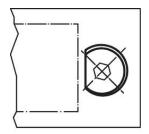
Dimensions								L_2	L ₃	ws	Clamping force	Tightening	I	Art. No.
d₁	d ₂	l ₁	l ₂	S ₁	S ₂	S ₃			±0.2		max.	torque		
												max.		
[mm]								[mm]	[mm]	[mm]	[kN]	[Nm]	[9]	
M4	8.7	8	3	4.6	4	3	4	3.5	4.2	2.5	0.09	1.5	1.4	23271.0004

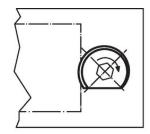


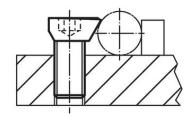
Erwin Halder KG www.halder.com Page 1 of 2

Published on: 6.5.2024

Application example







Compliance

Contains lead - compliant according to exceptions 6a / 6b / 6c.

Contains SVHC substances >0,1% w/w

Contains lead - SVHC list [REACH] as of 23.01.2024.

Contains Proposition 65 substances



Lead can cause cancer and reproductive harm from exposure https://www.P65Warnings.ca.gov/



Erwin Halder KG

www.halder.com Page 2 of 2

Published on: 6.5.2024