# **Lateral Plungers** • with thread, with seal, with female thread 22150.1418



#### **Product Description**

To be used for positioning and applying pressure, e.g. during painting and sandblasting. Sealed against chips and dirt.

#### Material

Seal • CR

Body

- Steel, zinc-plated
- Threaded washerSteel, blackened

Spring

Stainless steel

Assembly

Formula for calculating the center distance for the mounting hole:  $l_0 = z/2 + w + x$ ,  $l_0 =$  center distance, y = workpiece height, w = workpiece length, x = stroke, z = stop diameter Calculation dimension x for workpieces: x =  $d_2/2 - s$ Lateral plungers are installed by screwing in by means of a mounting tool. **Characteristic** 

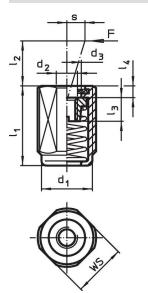
Version light spring load = spring from stainless steel

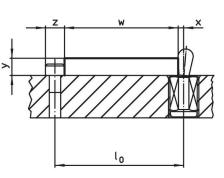
More information

#### Notes

Individual set screws can be screwed in the plate with threaded hole.

## Drawing





## **Order information**

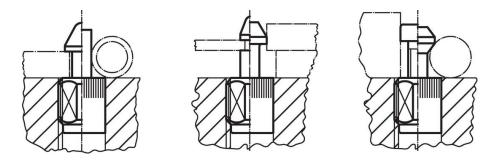
Dimensions		Spring load	Dimensions					Stroke	ws	<u>N</u>	T.	Art. No.
d <sub>1</sub>	Ι <sub>1</sub> -2	F max. <sup>1)</sup> ~	d <sub>2</sub>	d <sub>3</sub>	l <sub>2</sub>	l <sub>3</sub>	I <sub>4</sub>	s		max.	-	
D	mm]	[N]			[mm]			[mm]	[mm]	[°C]	[g]	
Light spring load												
M12	26.5	20	M4	6.1	6	4.5	2	0.8	10	110	6.7	22150.1418

1) statistical average value

## Accessories

	Dimensions	<b></b>	Art. No.
	d <sub>1</sub>	-	
	[mm]	[9]	
assembly tool			
1 0	M12	76	22150.0820

#### **Application example**



#### Compliance

#### **RoHS compliant**

Contains lead - compliant according to exceptions 6a / 6b / 6c.

## Contains SVHC substances >0,1% w/w

Contains lead - SVHC list [REACH] as of 23.01.2024.

#### **Contains Proposition 65 substances**



Lead can cause cancer and reproductive harm from exposure https://www.P65Warnings.ca.gov/

#### Free from Conflict Minerals

This product does not contain any substances designated as "conflict minerals" such as tantalum, tin, gold or tungsten from the Democratic Republic of Congo or adjacent countries.