Lateral Plungers • smooth, without seal 22150.0010



Product Description

To be used for positioning and applying pressure, e.g. during painting and sandblasting.

Material

Body

Aluminium Al

Spring

Stainless steel

Pin

• Steel, case-hardened, zinc-plated by galvanization

Assembly

Installation by pressing in. Formula for calculating the center distance for the mounting hole: $I_0 = z/2 + w + x$, I_0 = center distance, y = workpiece height, w = workpiece length, x = coordinate dimension, s = stroke, z = stop diameter Calculation dimension x: y greater than or equal to $I_2 - d_2/2$, then $x = d_2/2 - s$ or y smaller than $I_2 - d_2/2$, then x = $d_2/2 - s - [(I_2 - d_2/2 - y) * 0,123]$

Characteristic

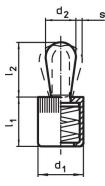
Version light spring load = spring from stainless steel

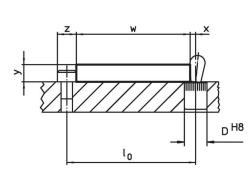
More information

Further products

 Eccentric Mounting Bushings, for lateral plungers, smooth

Drawing





Order information

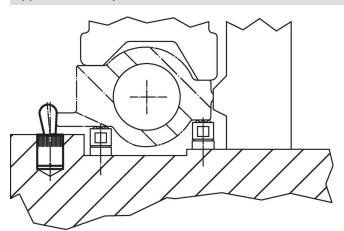
Dimensio	ns	Spring load	Dimensio	ns	Stroke	Location hole	A	I	Art. No.
d ₁	d ₂	F max. ¹⁾ ~	-1	Ι ₂ ±0.5	S	D H8	max.	-	
[mm]	[mm]		[mm]		[mm]	[mm]	[°C]	[9]	
Pin: Steel/pin from	n steel, ligh	nt spring load							
6	3	10	7	4	1	6	250	0.6	22150.0010

1) statistical average value

Accessories

	Dimensions d₁	ă.	Art. No.
assembly tool	[mm]	[9]	
	6	19	22150.0830

Application example



Compliance

RoHS compliant

Contains lead - compliant according to exceptions 6a / 6b / 6c.

Contains SVHC substances >0,1% w/w Contains lead - SVHC list [REACH] as of 23.01.2024.

Contains Proposition 65 substances

Lead can cause cancer and reproductive harm from exposure https://www.P65Warnings.ca.gov/

Free from Conflict Minerals

This product does not contain any substances designated as "conflict minerals" such as tantalum, tin, gold or tungsten from the Democratic Republic of Congo or adjacent countries.