# Hard Metal Inserts • front mounting 22620.0415



#### **Product Description**

Basic element to be mounted into clamping devices, clamping jaws, clamping arms, claw feed systems and so forth. The model with front installation is a particularly good option for applications that cannot be

The model with front installation is a particularly good option for applications that cannot be mounted from the rear.

#### **Material**

InsertHard metal, ribbed

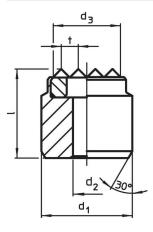
### Body

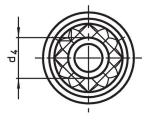
· Heat-treated steel, tempered, phosphated

Assembly

Installation is performed using a locating hole, and the insert can be fastened from the front using a cap screw.

#### Drawing

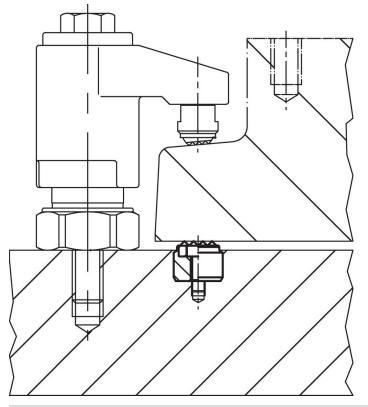




#### Order information

Dimensions						For screws	Ĩ.	Art. No.
d₁ n6	d <sub>2</sub>	d3 ~	d₄	I	t		-	
[mm]						[mm]	[g]	
20	4.5	16	7.5	13	3	M4	29	22620.0415

#### Application example



#### Compliance

#### **RoHS compliant**

Contains lead - compliant according to exceptions 6a / 6b / 6c.

Contains SVHC substances >0,1% w/w Contains lead - SVHC list [REACH] as of 23.01.2024.

**Contains Proposition 65 substances** 

## 

Lead can cause cancer and reproductive harm from exposure https://www.P65Warnings.ca.gov/

#### Free from Conflict Minerals

This product does not contain any substances designated as "conflict minerals" such as tantalum, tin, gold or tungsten from the Democratic Republic of Congo or adjacent countries.