# **Mounting Pads** • with fastening holes

22590.0852



## **Product Description**

Mounting pads can be used as foot or thrust pad. Not parallel bearing surfaces up to 15° degrees can be compensated.

Including two fastening holes in pad.

#### Material

#### Ball element with bolt

• Stainless steel 1.4305

#### Lock nut

• Stainless Steel A2, DIN 934

### Pad

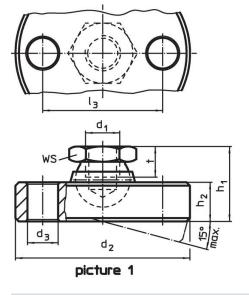
· Stainless steel 1.4305

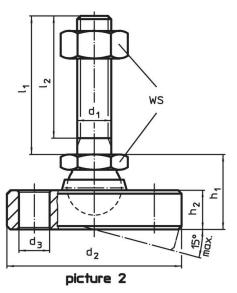
#### More information

#### **Notes**

For the versions  $d_1$  = M10 and M12 the lock nut conforms to DIN 934.

### **Drawing**





### Order information

Dimensions								ws	Load capacity	I	Art. No.
d <sub>1</sub>	I <sub>1</sub>	<b>d₂</b> -0.5	d <sub>3</sub>	l <sub>2</sub>	l <sub>3</sub>	h₁ ~	h <sub>2</sub>		for static load max.	_	
[mm]								[mm]	[kN]	[g]	
pad and ball element with bolt from stainless steel – picture 2											
M12	100	65	9	94.5	48	26	12.5	19	28	481	22590.0852

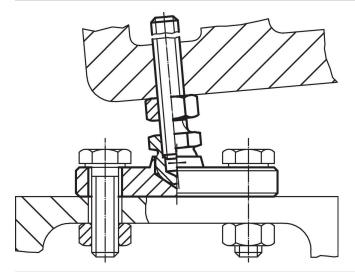


Erwin Halder KG

www.halder.com Page 1 of 2

Published on: 6.4.2024

### **Application example**



### Compliance

### **RoHS** compliant

Compliant according to Directive 2011/65/EU and Directive 2015/863.

### Does not contain SVHC substances

No SVHC substances with more than 0.1% w/w contained - SVHC list [REACH] as of 23.01.2024.

Erwin Halder KG

#### Does not contain Proposition 65 substances

No Proposition 65 substances included. https://www.P65Warnings.ca.gov/

### **Free from Conflict Minerals**

This product does not contain any substances designated as "conflict minerals" such as tantalum, tin, gold or tungsten from the Democratic Republic of Congo or adjacent countries.



www.halder.com Page 2 of 2

Published on: 6.4.2024