# Mounting Pads 22590.0210



## **Product Description**

Mounting pads can be used as foot or thrust pad. Not parallel bearing surfaces up to  $15^\circ$  degrees can be compensated.

## Material

Ball elementStainless steel 1.4305

#### Pad

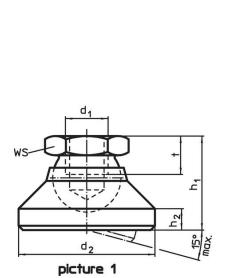
Stainless steel 1.4305

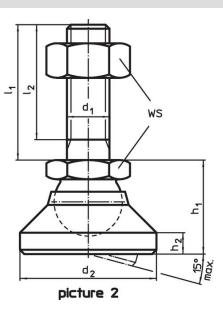
## More information

## Notes

For the versions  $d_1 = M10$  and M12 the lock nut conforms to DIN 934.

# Drawing

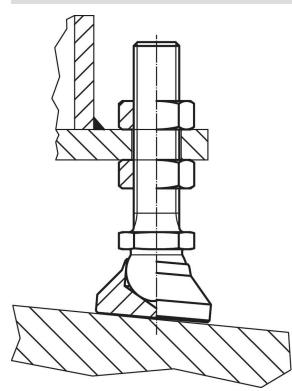




# Order information

Dimensions   d1 d2 h1 h2 t					WS	WS Load capacity for static load max.	max.	Ĭ	Art. No.
	I	- [mm]			[mm]	[kN]	[°C]	[9]	
pad and ball element – picture 1, Stainless steel									
M10	32	22	5	9	17	16	250	67	22590.0210

## **Application example**



# Compliance

## **RoHS compliant**

Compliant according to Directive 2011/65/EU and Directive 2015/863.

### Does not contain SVHC substances

No SVHC substances with more than 0.1% w/w contained - SVHC list [REACH] as of 23.01.2024.

#### **Does not contain Proposition 65 substances**

No Proposition 65 substances included. https://www.P65Warnings.ca.gov/

#### Free from Conflict Minerals

This product does not contain any substances designated as "conflict minerals" such as tantalum, tin, gold or tungsten from the Democratic Republic of Congo or adjacent countries.