Lateral Plungers • smooth, without seal 22150.0041



Product Description

To be used for positioning and applying pressure, e.g. during painting and sandblasting.

Material

Body

Aluminium Al

Spring

Steel, blackened

Pin

• Steel, case-hardened, zinc-plated by galvanization

Assembly

Installation by pressing in. Formula for calculating the center distance for the mounting hole: $I_0 = z/2 + w + x$, I_0 = center distance, y = workpiece height, w = workpiece length, x = coordinate dimension, s = stroke, z = stop diameter Calculation dimension x: y greater than or equal to $I_2 - d_2/2$, then $x = d_2/2 - s$ or y smaller than $I_2 - d_2/2$, then x = $d_2/2 - s - [(l_2 - d_2/2 - y) * 0,123]$

Characteristic

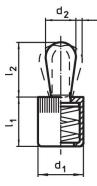
Version standard spring load = spring from steel, blackened

More information

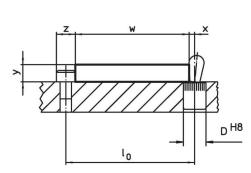
Further products

 Eccentric Mounting Bushings, for lateral plungers, smooth

Drawing



S



Order information

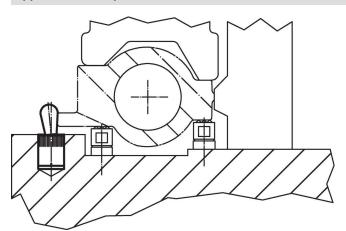
Dimensions		Spring load	Dimensions		Stroke	Location hole		Ĩ	Art. No.
d1	d ₂	F max. ¹⁾ ~	Ι ₁ -1	Ι ₂ ±0.5	S	D H8	max.	-	
[mm]		[N]	1	mm]	[mm]	[mm]	[°C]	[g]	
Pin: Steel/pin fro	om steel, stan	idard spring load							
16	10	150	18	16.7	3.2	16	250	15	22150.0041

1) statistical average value

Accessories

	Dimensions d ₁	ă.	Art. No.						
	[mm]	[9]							
assembly tool									
	16	105	22150.0833						

Application example



Compliance

RoHS compliant

Contains lead - compliant according to exceptions 6a / 6b / 6c.

Contains SVHC substances >0,1% w/w Contains lead - SVHC list [REACH] as of 23.01.2024.

Contains Proposition 65 substances

Lead can cause cancer and reproductive harm from exposure https://www.P65Warnings.ca.gov/

Free from Conflict Minerals

This product does not contain any substances designated as "conflict minerals" such as tantalum, tin, gold or tungsten from the Democratic Republic of Congo or adjacent countries.